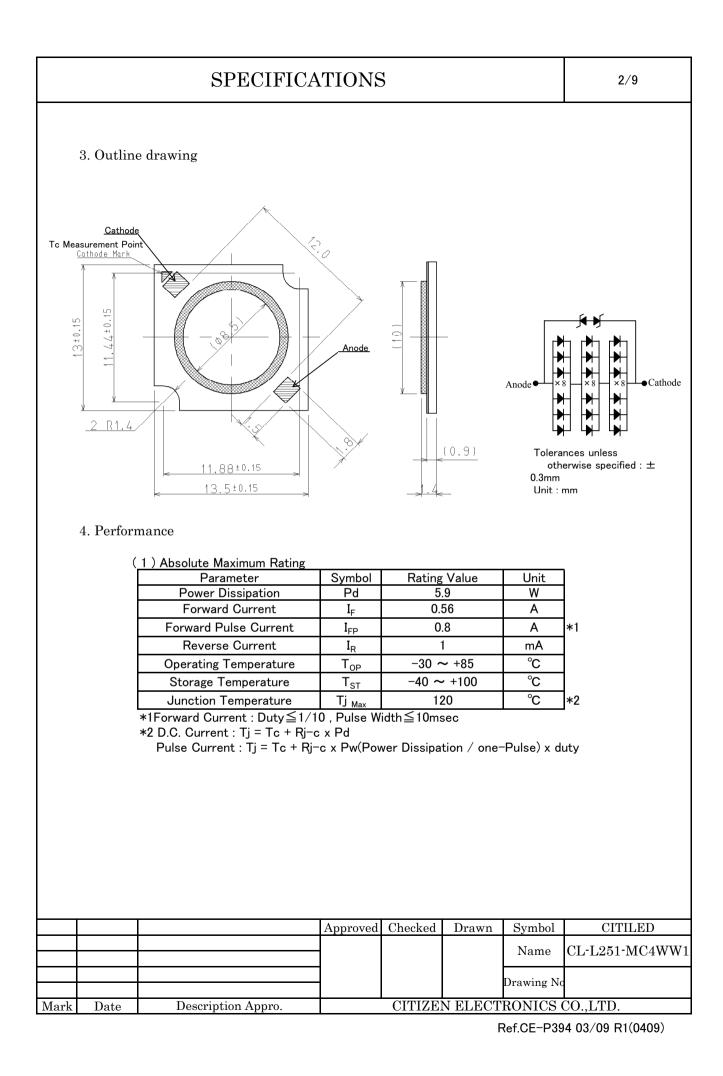
1. Scope of Application

These specifications are applied to the chip type LED lamp , model CL-L251-MC4WW1

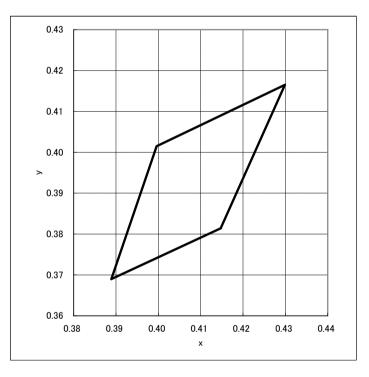
	2. Part c	ode					
		СТ	- L 2 5	51 - N	I CA	WW1	
		Series ———					
		L251 : White power LED) for genera	l lighting.			
		Special specifications — M : General Color Rend		x Typ. 85	Туре.		
		Watt Class C4 : 4 watt package.					
		1 0					
		Lighting color WW1 : Energy Star Cor	malatad Cal	T		$DO(\mathbf{Z})$	
		ww1. Energy Star Cor	related Col	or Temper	rature 550	JU(K)	
		1	A	Chaolad	Duarra	General	CITILED
			Approved	Checked	Drawn	Symbol Name	CL-L251-MC4WW1
			_			Drawing No	
Mark	Date	Description Appro.		CITIZE	N ELECT	RONICS	
			*				•



(2) Electro-optical Characteristics (
Parameter	Symbol	Condition	MIN	TYP	MAX	Unit		
Forward Voltage	V_{F}	I _F =480mA	8.75	9.30	10.5	V		
Reverse Current	I _R	V _R =15V	-	-	100	μΑ		
Thermal resistance	R _{J-C}	Junction-case	Ι	6.0	-	°C/W		
Luminous Flax	$\phi_{ m v}$	I _F =480mA	240	305	-	lm		
High General Color Rendering Index	Ra	I _F =480mA	80	85	-	-		

Chromaticity coordinates (Condition : I_F=480mA ,Tc=25 $^{\circ}$

Color Rank	х	у
	0.4299	
XX7XX7 1	0.3996	0.4015
WW1	0.3889	0.3690
	0.4147	0.3814



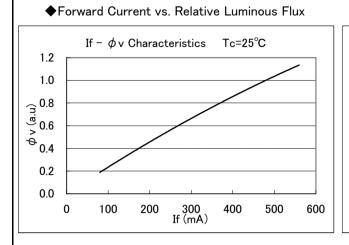
Note 1) The tolerance of measurement at our tester is VF $\pm 3\%$, $\phi v \pm 10\%$, Chromaticity(x,y) ± 0.01 . Note 2) For handling ,please apply CMOS LSI or equivalent any electrostatic effect.

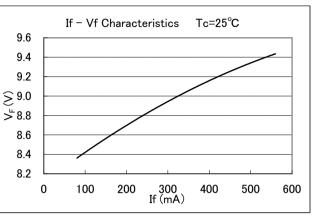
			Approved	Checked	Drawn	Symbol	CITILED
						Name	CL-L251-MC4WW1
						Drawing No	
Mark	Date	Description Appro.		CITIZEI	N ELECT	RONICS (CO.,LTD.

Ref.CE-P394 03/09 R1(0409)

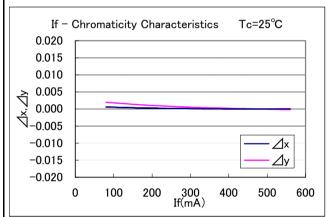
◆Forward Current vs. Forward Voltage

5. Characteristics

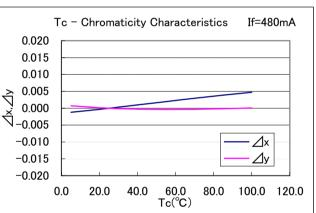




Forward Current vs. Chromaticity Coordinate

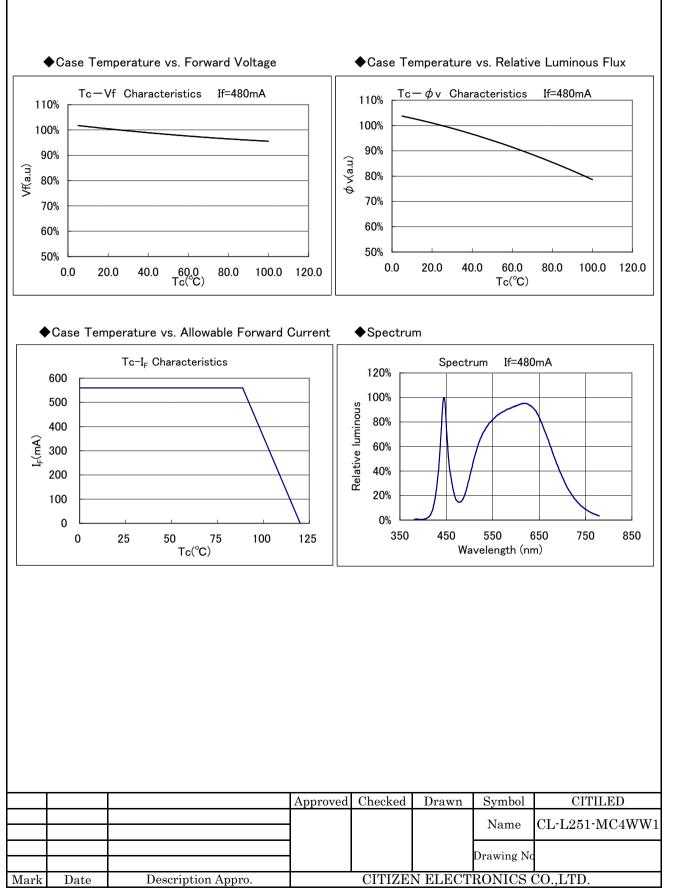


◆Case Temperature vs. Chromaticity Coordinate



r					_		
			Approved	Checked	Drawn	Symbol	CITILED
			_			Name	CL-L251-MC4WW1
			_			Drawing No	
Mark	Date	Description Appro.		CITIZE	N ELECT	RONICS	CO.,LTD.





Ref.CE-P394 03/09 R1(0409)

6. Reliability

(1)Details of the tests	
Test Item	Test Condition
Room Temperature	Ta=25°C,IF=480mA(Tj=61.5°C)×1000 hours
Operating Life Test	(with Al-fin)
High Temperature	Ta=50°C,IF=480mA(Tj=86.3°C)×1000 hours
Operating Life Test	(with Al-fin)
Low Temperature	-40°C× 1000 hours
Storage Test	-40 C× 1000 nours
High Temperature	100°C× 1000 hours
Storage Test	100 C× 1000 hours
	60±2°C, 90±5%RH for 1000 hours
Moisture proof Test	
	-40°C×30minutes - 100°C× 30minutes,100 cycle
Thermal Shock Test	

(2)Judgment Criteria of Failure for Reliability Test (Ta=25°C								
Measuring Item	Symbol	Measuring Condition	Judgment Criteria for Failure					
Formand Valta an	VE	IE = 480 m	NUv1 1					

Forward Voltage	\mathbf{VF}	IF=480mA	>U×1.1
Total Luminous Flux	ΦV	IF=480mA	<s×0.85< td=""></s×0.85<>

U defines the upper limit of the specified characteristics.S defines the initial value.

Note: Measurement shall be taken between 2 hours and 24 hours, and the test pieces should be returned to the normal ambient conditions after the completion of each test.

CL-L251-MC4L reliability test results will be used for CL-L251-MC4WW1.

			Approved	Checked	Drawn	Symbol	CITILED
						Name	CL-L251-MC4WW1
						Drawing No	
Mark	Date	Description Appro.	CITIZEN ELECTRONICS CO.,LTD.				

		SPECIFICA	TIONS	3			7/9
	(1) Packir One pack Note : All LEI emp atta	ng Specifications ng ing includes 240 pieces of LED LED packages are placed on th O packages. In the packing, five oty tray are stacked. The empty ached the indication label which mensions: 310 × 200 × 14.6mm	packages. he tray ind e trays fille y one tray h specifies	So, packin ividually. ed with LE is put on th product na	One tray i D package he top of tr ime, quant Ily conduc	ncludes 48 es and one rays and tity, lot nu tive PS)	3 pieces of
210			Approved	Checked	TYPE P.NO Lot N Q'ty	CL-L251	pcs PASS
						Name	CL-L251-MC4WW1
						Drawing No	
Mark	Date	Description Appro.		CITIZEN	I ELECT	RONICS (CO.,LTD.

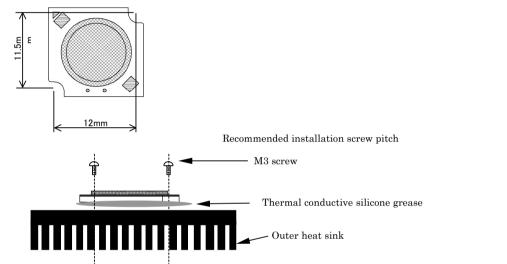
Ref.CE-P394 03/09 R1(0409)

Precautions

- 1. Avoid the application of any stress to the Resin.
- 2. Avoid any contact by a sharp metal nail or other materials with the Resin portion.



3. This product should be secured firmly by fastening an M3 screw on both sides of the product. Please be careful not to apply any stress to the product during the clamping operation. As the connection status could vary depending on materials of outer heat sink, please check thoroughly.



4. A heat radiating grease should be applied to the whole rear surface so that this product can dissipate heat as a whole. This product could be bent during the clamping operation if heat grease in sheet form is used. For this reason, it is recommended that grease in paste form is used.

- 5. Handling of static electricity
 - These products are sensitive to static electricity charge.
 - Please take measures to prevent any static electricity being produced such as the wearing of a wristband or anti-static gloves when handling this product.
 - All devices, equipment and machinery must be properly grounded. It is recommended that precautic be taken against (CE's lighting inspection criterion
 - When inspecting the final products in which LEDs were assembled, it is recommended to check whether the assembled LEDs are damaged by static electricity or not.

It is easy to find static-damaged LEDs by a light-on test.

*Light on test criterion

Condition	Judgmental criterion				
IF=1mA / die	No-lighting should not exist.				

- ESD tolerance of this product is 1kV (HBM, based on JEITA ED-4701/304).

			Approved	Checked	Drawn	Symbol	CITILED
						Name	CL-L251-MC4WW1
						Drawing No	
Mark	Date	Description Appro.	CITIZEN ELECTRONICS CO.,LTD.				

Precautions (continued)

6. Please be aware that this product should not come into contact with other parts in assembled status.

7.Drive circuit

- A constant current circuit is recommended as a drive circuit. And when two or more LED packages are connected, the series connection between each package is recommended.

- Please design a circuit that prevents any reverse voltage (excess current) from being applied to this product instantaneously when the circuit is ON or OFF.

8. Heat generation

- As this product is designed with consideration of the heat release property of module, a heat release design is required to use this product efficiently.

Please ensure that heat generation is not in excess of the absolute maximum rating. (Refer to 4-1 Performance)

- Factors responsible for an increase in temperature include heat generation attributed to ambient temperature conditions or power dissipation. Thus, drive conditions should be taken into consideration, depending on ambient temperature (Ta).

9. Recommended soldering

- Soldering operation should be performed within 3.5 seconds per land using a soldering iron of 40W or lower. The temperature of a soldering iron should be adjusted 350C or lower.

- No external force is applied to sealing resin during soldering operation.

- Please do not handle a product until it returns to a normal temperature.

Note: This product is not adaptable to reflow process.

10. Other

- This product complies with RoHs directives.

- This product is intended for the application in general electronic devices (such as office automation equipment, communication devices, audio-video equipment,

home electrical appliances, measurement hardware and others).

In cases where this product is used for the applications that requires high reliability or could directly affect human life or health due to failure or malfunction (aerospace hardware, medical equipment, atomic control equipment and others), please consult with our sales representatives beforehand.

- Our warranty does not cover situations where this product undergoes secondary fabrication such as changes in shape.

-An agreement of formal product specifications is required prior to mass production.

- The specifications and appearance of this product are subject to change without advanced notice.

			Approved	Checked	Drawn	Symbol	CITILED
						Name	CL-L251-MC4WW1
						Drawing No	
Mark	Date	Description Appro.	CITIZEN ELECTRONICS CO.,LTD.				